

2023-24 Headline Results: Growth

 146 (83.4%) Charlotte-Mecklenburg schools meeting or exceeding growth, highest number in Charlotte-Mecklenburg Schools history



2023-24 Headline Results: School Performance Grades

 33 Charlotte-Mecklenburg schools improved their school letter grades from 2022-23 to 2023-24 108 Charlotte-Mecklenburg schools earned a school performance grade of A, B or C, an increase of 5 from 2022-23



2023-24 Headline Results: School Designations

- First time in Charlotte-Mecklenburg Schools' history that more schools were removed from the state low performing designation list than were added to the low performing designation list
 - 19 schools no longer have a state low performing designation
 - 17 different schools now do have a state low performing designation



2023-24 Headline Results: Graduation

• Increase in the 2023-24 graduation rate (84%), including significant increases in the graduation rates of Hispanic and Multilingual learners





2023-24 Headline Results: Student Achievement

- Increases in grade level proficiency in math, science and students at or above benchmark in K-2 early literacy
- Slight decreases in grade level proficiency in reading and English II

- Decrease in achievement gaps between white and Black and Hispanic student groups in K-2 literacy
- Gaps in achievement remain across racial/ethnic, specialized service and economically disadvantaged students and non-economically disadvantaged student groups in other content areas



Presentation Overview

- Comprehensive School Performance Measures
- Student Performance in North Carolina Assessed Measures
- Student Performance Related to Charlotte-Mecklenburg Schools 2024-29 Goals
- Areas of Focus in 2024-25
- Spotlight Principals



Achievement Levels on State Assessments

NP: Inconsistent Understanding

<u>Level 3:</u> Sufficient Understanding (Grade-Level Proficiency)

<u>Level 4:</u> Thorough Understanding (College and Career Readiness)

<u>Level 5:</u> Comprehensive Understanding (College and Career Readiness)



Common Language

EL	English Language Learners*
SWD	Students with Disabilities
AIG	Academically or Intellectually Gifted
EDS	Economically Disadvantaged Student



^{*} Students who are classified as English learners (EL) take an English language attainment assessment, which is included in the accountability model for students in grades three through eight and tenth. Sometimes students in this student group are referred to as multilingual learners.

Graduation Rate

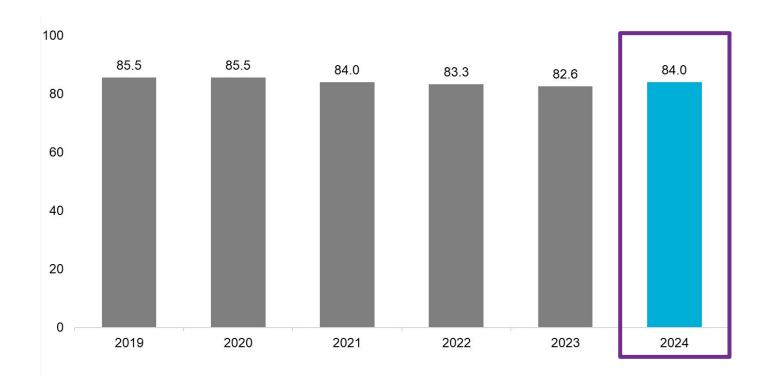


Graduation Rate

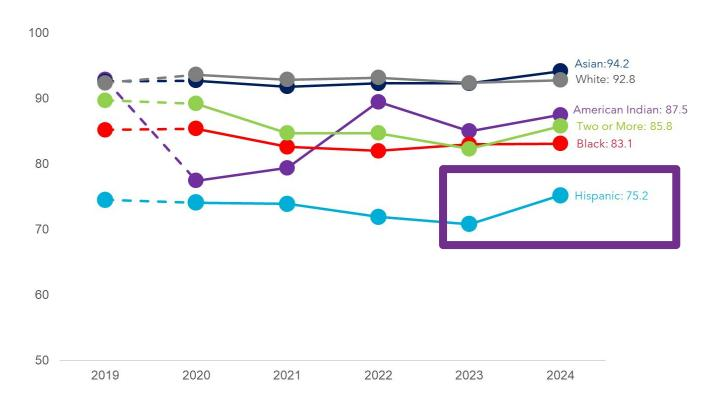
84.0%

+ 1.4 from 2022-23

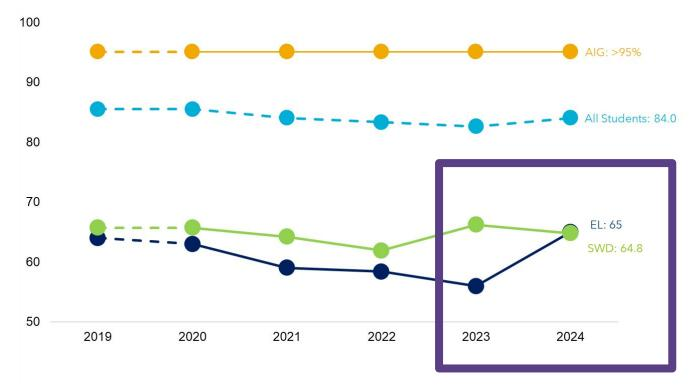




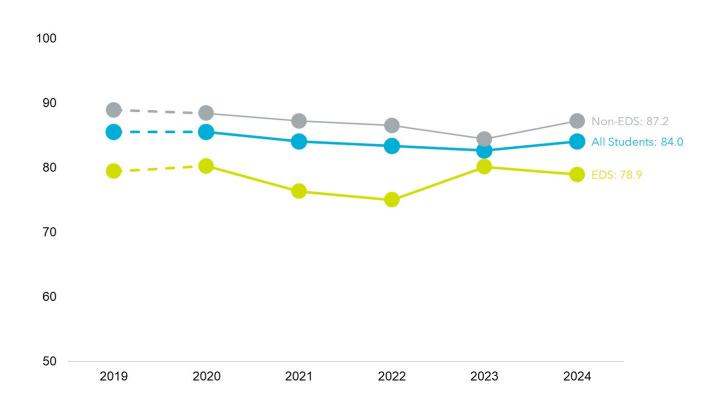














Graduation Rate					
CMS	NC	Forsyth	Guilford	Wake	
84.0%	86.9%	85.4%	92.2%	91.3%	
(+1.4)	(+0.4)	(-2.3)	(+1.3)	(+1.4)	



2023-24 Graduation Rate	Pct. Pt. Increase
Charlotte-Mecklenburg Academy	+12.7
Garinger High School	+7.8
Military and Global Leadership Academy	+7.4
West Mecklenburg High School	+7.4
Hawthorne Academy of Health Sciences	+6.9
Independence High School	+6.9
Charlotte Teacher Early College	+6.8
Charlotte Engineering Early College-UNCC	+5.0
Harding University High School	+4.0



School Growth



2023-24 School Growth (Met or Exceeded)

EVAAS Growth
Met or Exceeded

83.4%

+ 0.8 from 2022-23



2023-24 School Growth (Met or Exceeded)

2023-24 Growth Status	Number (Percent) of Schools
Exceeded	63 (36%)
Met	83 (47%)
Not Met	29 (17%)
Total	175 (100%)



Note: In 2018-19, school growth status was reported differently depending on the file received from the state; the numbers reflected for these years are based on the School Growth tab in the 'data report' files provided by NC DPI.

In 2023-24, nine schools did not have growth data (Charlotte-Mecklenburg Academy, Metro School, Turning point Middle, Cato, Merancas, Harper, Levine, Billingsville, Dilworth-Sedgefield). and are not included in the denominator.

2023-24 School Growth (Met or Exceeded)

Year	# Met or Exceeded Growth	Total Number of Schools	% Met or Exceeded Growth
2018-19	119	168	70.8%
2021-22	143	172	83.1%
2022-23	142	172	82.6%
2023-24	146	175	83.4%



Note: In 2018-19, school growth status was reported differently depending on the file received from the state; the numbers reflected for these years are based on the School Growth tab in the 'data report' files provided by NC DPI.

In 2023-24, nine schools did not have growth data (Charlotte-Mecklenburg Academy, Metro School, Turning point Middle, Cato, Merancas, Harper, Levine, Billingsville, Dilworth-Sedgefield). and are not included in the denominator.

2023-24 School Growth (Exceeded)

Albemarle Road Middle*

Ardrey Kell High School***

Bailey Middle***

Central Piedmont Early College*

Chantilly Montessori*

Charlotte Teacher Early College**

Charlotte-Mecklenburg Virtual School*

Clear Creek Elementary*

Community House Middle***

Coulwood STEM Academy***

Crestdale Middle***

Croft Community School*

Davidson K-8 School**

Druid Hills Academy*

Eastway Middle*

Elizabeth Traditional Elem*

Endhaven Elementary*

Esperanza Global Academy*

Governors' Village STEM (Upper)*

Hawk Ridge Elementary***

Hickory Grove Elementary*

Highland Renaissance Academy***

Idlewild Elementary*

Independence High School**

Jay M. Robinson Middle***

Kennedy Middle*

Lansdowne Elementary***

Lawrence Orr Elementary*

Lebanon Road Elementary*

Lincoln Heights Montessori*

Mallard Creek Elementary*

Matthews Elementary**

McClintock Middle*

Merry Oaks International Academy***

Myers Park High School***

Nations Ford Elementary***

Newell Elementary**

North Academy of World Languages*

North Mecklenburg High School**

Olympic High School*

Palisades High School**

Palisades Park Elementary***

Paw Creek Elementary***

Pineville Elementary**

Pinewood Elementary*

Providence High School***

Quail Hollow Middle***

Rea Farms STEAM Academy**

Renaissance West STEAM Academy***

Smithfield Elementary*

South Charlotte Middle*

Statesville Road Elementary*

Steele Creek Elementary**

Sterling Elementary**

Torrence Creek Elementary*

Tuckaseegee Elementary*

University Park Creative Arts*

Dorothy J. Vaughan Academy of Technology*

West Charlotte High School**

Westerly Hills Academy***

Whitewater Academy***

Winget Park Elementary*

Winterfield Elementary***



^{*} Exceeded growth in 2023-24

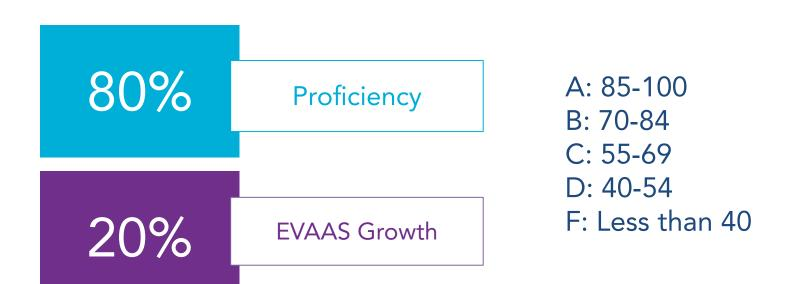
^{**} Exceeded growth in 2022-23 and 2023-24 (the last two years)

^{***} Exceeded growth in 2021-22, 2022-23 and 2023-24 (the last three years)

School Performance Grades



2023-24 School Performance Grades





2023-24 School Performance Grades

A, B or C

60.0%

+ 1.8 from 2022-23

D or F

40.0%

- 1.8 from 2022-23



2023-24 Improved School Performance Grades

Berryhill School

Charlotte-Mecklenburg Virtual School

Cochrane Collegiate Academy

Community House Middle

Croft Community School

Dilworth Elem Sedgefield Campus

Dilworth Elementary School Latta Campus

Druid Hills Academy

Eastway Middle

Elizabeth Traditional Elem

Governor's Village STEM (Upper)

Hickory Grove Elementary

Hornets Nest Elementary

Irwin Academic Center

Lansdowne Elementary

Lawrence Orr Elementary

Lebanon Road Elementary

Mallard Creek Elementary

McClintock Middle

McKee Road Elementary

Mint Hill Elementary School

Myers Park Traditional Elem

North Academy of World Languages

Oakdale Elementary

Paw Creek Elementary

Pinewood Elementary

Renaissance West STEAM Academy

Tuckaseegee Elementary

University Meadows Elementary

University Park Creative Arts

Dorothy J. Vaughan Academy of Technology

Villa Heights Elementary

West Charlotte High School



State Designations



2023-24 Schools Low Performing Designations

Exceeded Growth								
A B C D F								
7	15	25	16	0				
Not Low Performing								

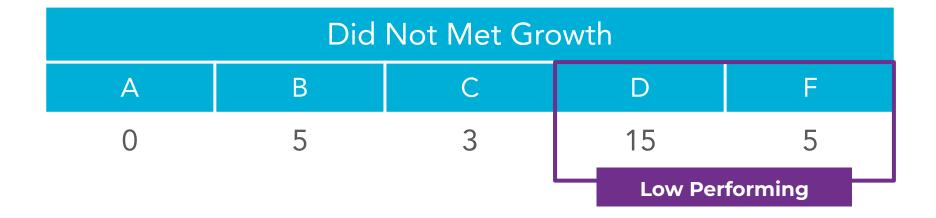


2023-24 Schools Low Performing Designations

Met Growth								
A B C D F								
7	18	22	26	10				
Low Performing								



2023-24 Schools Low Performing Designations





2023-24 Schools with Low Performing Designations

Year	Number of Schools with Letter Grades & Growth	Number of Schools with Low Performing Designations	% of Low Performing Schools
2018-19	166	42	25.3
2021-22	171	50	29.3
2022-23	171	58	33.9
2023-24	174	56	32.2

Year	Number of Schools Removed from Low Performing	Number of Schools Added to Low Performing
2018-19	14	16
2021-22	15	23
2022-23	16	25
2023-24	19	17



Overall Performance Grade Level Proficiency



2023-24 Overall Performance

All Subjects Level 3, 4 or 5 Grade Level Proficiency

52.7%

+ 0.6 from 2022-23



State School Accountability: Science Grades 5 & 8



2023-24 State School Accountability: Science Grades 5 & 8

Science Grades 5 & 8 Level 3, 4 or 5 Grade Level Proficiency

65.8%

+ 1.5 from 2022-23

Science Grades 5 & 8 Level 4 or 5 College & Career Ready

56.6%

+ 1.6 from 2022-23

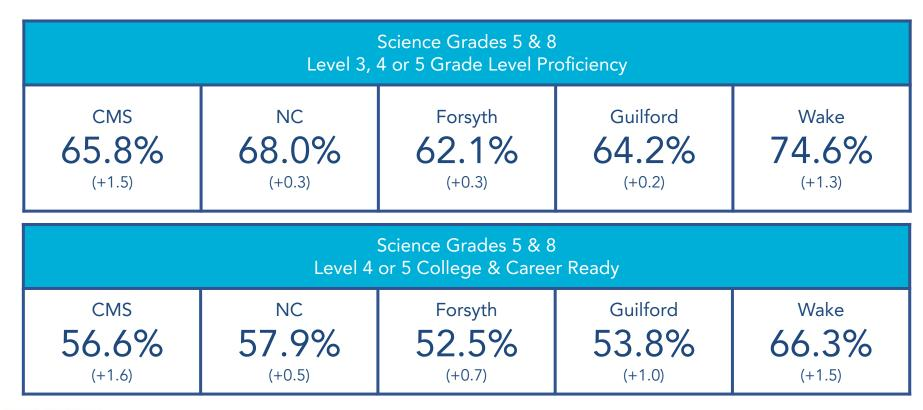


2023-24 State School Accountability: Science Grades 5 & 8

Test	2021-22 Percent Level 3, 4, 5	2022-23 Percent Level 3, 4, 5	Pct. Pt. Change Level 3, 4, 5	2021-22 Percent Level 4, 5	2022-23 Percent Level 4, 5	Pct. Pt. Change Level 4, 5
Science 5	62.1	65.7	+3.6	51.9	55.3	+3.4
Science 8	66.4	66.0	-0.4	57.8	57.8	0.0



2023-24 State School Accountability: Science Grades 5 & 8





2023-24 State School Accountability: Science Grades 5 & 8

Science Grades 5 & 8 Grade Level Proficiency	Pct. Pt. Increase
University Park Creative Arts	+50.9
Steele Creek Elementary School	+30.2
University Meadows Elementary School	+27.7
Pinewood Elementary School	+27.4
J. H. Gunn Elementary School	+26.2
Pineville Elementary School	+23.8
Tuckaseegee Elementary School	+20.9
Statesville Road Elementary School	+19.9
Bruns Avenue Academy	+19.5
Croft Community Elementary School	+18.8

Science Grades 5 & 8 College and Career Ready	Pct. Pt. Increase
University Park Creative Arts	+45.6
Steele Creek Elementary School	+27.6
Pinewood Elementary School	+25.7
Croft Community Elementary School	+25.0
Druid Hills Academy	+22.5
Bruns Avenue Academy	+21.9
Shamrock Gardens Elementary School	+21.7
J. H. Gunn Elementary School	+21.6
Tuckaseegee Elementary School	+21.3
Lansdowne Elementary School	+19.4



State School Accountability: High School Biology



2023-24 State School Accountability: Biology

Biology Level 3, 4 or 5 Grade Level Proficiency

51.4%

+ 0.8 from 2022-23

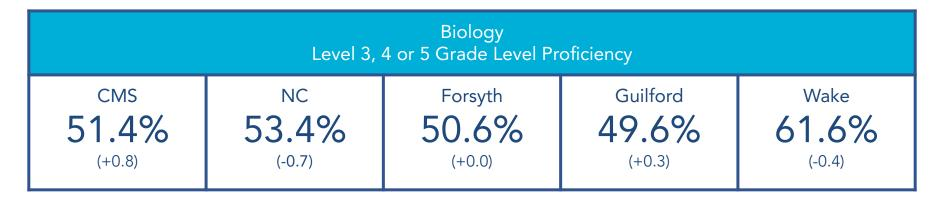
Biology Level 4 or 5 College & Career Ready

43.6%

- 1.0 from 2022-23



2023-24 State School Accountability: Biology



Biology Level 4 or 5 College & Career Ready									
CMS	NC	Forsyth	Guilford	Wake 54.1% (-1.9)					
43.6%	44.7%	42.7%	41.6%						
(-1.0)	(-1.9)	(-1.0)	(-0.4)						



2023-24 State School Accountability: Biology

Biology Grade Level Proficiency	Pct. Pt. Increase
Merancas Middle College High	+50
Metro School	+27.8
David W. Butler High School	+15.1
Independence High School	+11.8
Cochrane Collegiate Academy	+11.6
Military and Global Leadership Academy	+8
Charlotte Engineering Early College-UNCC	+6.5
West Charlotte High School	+5.5
Olympic High School	+2.6

Biology College and Career Ready	Pct. Pt. Increase
Harper Middle College High	+50
Merancas Middle College High	+50
David W. Butler High School	+11.1
Independence High School	+10.8
Cochrane Collegiate Academy	+9.2
Charlotte Engineering Early College-UNCC	+6.5
Military and Global Leadership Academy	+5.4
West Charlotte High School	+1.9
Julius L. Chambers High School	+1.2



State School Accountability: High School English II



2023-24 State School Accountability: English II

English II Level 3, 4 or 5 Grade Level Proficiency

58.6%

- 1.1 from 2022-23

English II Level 4 or 5 College & Career Ready

36.1%

- 1.5 from 2022-23



2023-24 State School Accountability: English II

English II Level 3, 4 or 5 Grade Level Proficiency									
CMS 58.6% (-1.1)	NC 59.5% (+1.2)	Forsyth 54.0% (+0.1)	Guilford 53.5% (-0.9)	Wake 71.2% (+0.1)					

English II Level 4 or 5 College & Career Ready									
CMS 36.1% (-1.5)	NC 35.9% (+1.6)	Forsyth 32.8% (+0.8)	Guilford 32.6% (+1.8)	Wake 50.3% (+1.3)					



2023-24 State School Accountability: English II

English II Levels 3, 4 or 5 Grade Level Proficiency	Pct. Pt. Increase
Cochrane Collegiate Academy	+21.6
Metro School	+15.8
Olympic HIgh School	+10.6
Charlotte-Mecklenburg Virtual School	+7.4
West Mecklenburg High School	+3.6
East Mecklenburg High School	+3.4
JT Williams Secondary Montessori	+3.2
Davis W. Butler High School	+2.4
Providence High School	+2.3

English II Levels 4 or 5 College and Career Ready	Pct. Pt. Increase
Olympic High School	+8.8
Cochrane Collegiate Academy	+8.3
Charlotte Engineering Early College	+6.4
Northwest School of the Arts	+5.9
Palisades High School	+5.3
Charlotte Teacher Early College	+1.7
Julius L. Chambers High School	+0.8
West Charlotte High School	+0.7
North Mecklenburg High School	+0.4



State School Accountability: English Learner (EL) Progress



2023-24 State School Accountability: English Learner Progress

English Learner Progress
Rate

23.4%

+ 2.0 from 2022-23



2023-24 State School Accountability: English Learner Progress

English Learner Annual Progress Rate 2023-24										
CMS 23.4 (+2.0)	NC 19.9 (+1.9)	Forsyth 19.5 (+1.4)	Guilford 20.5 (+2.5)	Wake 21.3 (+3.3)						



CMS 2024-29 Goal 1

Early Literacy
Kindergarten, First & Second Grades



2024 - 25 Goal	2022-23	2023	3-24	2024-25		2025-26		2026-27		2027-28		2028-29	
Target	Baseline	Target	Actual	Target	Actual	Target	Actual	Target	Actual	Target	Actual	Target	Actual
Increase DIBELS from 70.4% to 76% by June 2025	67%	72%	70.4%	76%		80%		84%		88%		91%	



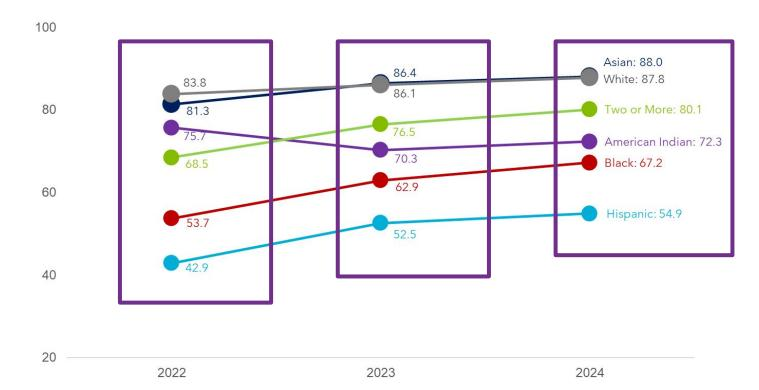


2024 - 25 Goal	2022-23	2023	023-24 2024-25		2024-25 2025-26		2026-27		2027-28		2028-29		
Target	Baseline	Target	Actual	Target	Actual	Target	Actual	Target	Actual	Target	Actual	Target	Actual
Increase DIBELS from 70.4% to 76% by June 2025	67%	72%	70.4%	76%		80%		84%		88%		91%	

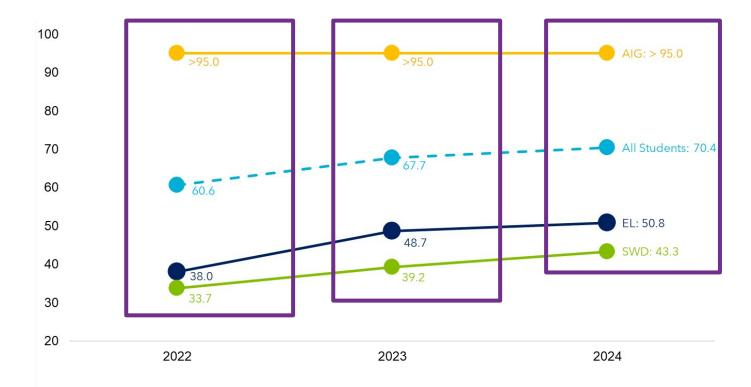


Test	2022-23 Composite Percent At or Above Benchmark	2023-24 Composite Percent At or Above Benchmark	Percentage Point Change
Kindergarten	72.9	74.4	+1.5
1st Grade	68.1	70.2	+2.1
2nd Grade	62.2	66.8	+4.6



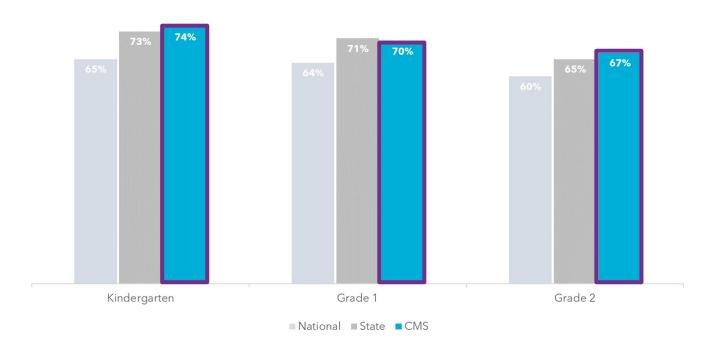








% of Students At or Above Benchmark





CMS 2024-29 Goal 2

Reading Grades 3-8



2024 - 25 Goal	2022-23	2023	3-24	2024	1-25	202	5-26	202	26-27	2027	'-28	202	8-29
Target	Baseline	Target	Actual										
Increase reading grades 3-8 level 4, 5 (CCR) from 31% to 50% by June 2029	31%	34%	30%	37%		40%		44%		46%		50%	





2024 - 25 Goal	2022-23	2023	-24	2024	1-25	202	5-26	202	26-27	2027	'-28	202	8-29
Target	Baseline	Target	Actual										
Increase reading grades 3-8 level 4, 5 (CCR) from 31% to 50% by June 2029	31%	34%	30%	37%		40%		44%		46%		50%	



	CMS 2022-23 Percent Level 3, 4, 5	CMS 2023-24 Percent Level 3, 4, 5	Pct. Pt. Change Level 3, 4, 5	CMS 2022-23 Percent Level 4, 5	CMS 2023-24 Percent Level 4, 5	Pct. Pt. Change Level 4, 5
Reading 3	46.3	47.2	+0.9	29.2	29.0	-0.2
Reading 4	51.3	47.4	-3.9	36.9	35.0	-1.9
Reading 5	45.7	49.5	+3.8	31.7	34.3	+2.6
Reading 6	46.3	45.3	-1.0	26.5	25.5	-1.0
Reading 7	47.3	45.5	-1.8	29.1	27.4	-1.7
Reading 8	49.0	49.8	+0.8	29.5	28.5	-1.0



Reading Grades 3-8 Level 3, 4 or 5 Grade Level Proficiency								
CMS	NC	Forsyth	Guilford	Wake 61.6 (+0.7)				
47.5%	50.1	43.9	45.7					
(-0.2)	(-0.1)	(-0.6)	(+0.1)					
	Level 4	Reading Grades 3-8 or 5 College & Caree	er Ready					
CMS	NC	Forsyth 27.2 (-0.2)	Guilford	Wake				
30.0%	30.5		25.4	42.7				
(-0.5)	(-0.4)		(-1.6)	(+0.7)				



Levels 3, 4, or 5 Grade Level Proficiency	Pct. Pt. Increase
Druid Hills Academy	+15.0
Lebanon Road Elementary School	+13.2
University Park Creative Arts	+12.9
Tuckaseegee Elementary School	+12.3
Mallard Creek Elementary School	+12.2
Hornets Nest Elementary School	+12.0
Lansdowne Elementary School	+11.2
Dorothy J. Vaughan Academy	+11.2
Winget Park Elementary School	+9.4
Croft Community Elementary School	+7.2

Levels 4 or 5 College and Career Ready	Pct. Pt. Increase
Lansdowne Elementary School	+11.3
University Park Creative Arts	+10.0
Tuckaseegee Elementary School	+9.5
McKee Road Elementary School	+9.4
Druid Hills Academy	+8.8
Eastover Elementary School	+7.2
Mallard Creek Elementary School	+6.4
Lawrence Orr Elementary School	+6.1
Dorothy J. Vaughan Academy	+5.8
Westerly Hills Academy	+5.8





2024 - 25 Goal	2022-23	202	23-24	2024	1-25	202!	5-26	202	26-27	2027	'-28	202	8-29
Target	Baseline	Target	Actual										
Increase the percent of students scoring CCR (college and career ready)* on Math I assessments from 27% to 57% by June 2029.	27%	32%	28.4%	37%		42%		47%		52%		57%	





*Math 1 Middle & High School is an unofficial calculation. The state does not share an official Math 1 EOC GLP or CCR rate for both high school and middle school students combined. The test numerator (GLP & CCR) and denominator for both the high school and middle school MATH 1 EOC were summed to provide this calculation. In 2018-19, new math assessments were created, so rates cannot be compared to previous years.

2024 - 25 Goal	2022-23	202	23-24	2024	1-25	202	5-26	202	26-27	2027	7-28	202	3-29
Target	Baseline	Target	Actual										
Increase the percent of students scoring CCR (college and career ready)* on Math I assessments from 27% to 57% by June 2029.	27%	32%	28.4%	37%		42%		47%		52%		57%	





*Math 1 Middle & High School is an unofficial calculation. The state does not share an official Math 1 EOC GLP or CCR rate for both high school and middle school students combined. The test numerator (GLP & CCR) and denominator for both the high school and middle school MATH 1 EOC were summed to provide this calculation. In 2018-19, new math assessments were created, so rates cannot be compared to previous years.

Test	CMS 2022-23 Percent Level 3, 4, 5	CMS 2023-24 Percent Level 3, 4, 5	Pct. Pt. Change Level 3, 4, 5	CMS 2022-23 Percent Level 4, 5	CMS 2023-24 Percent Level 4, 5	Pct. Pt. Change Level 4, 5
Math 1 EOC (HS)	29.4	29.5	+0.1	9.4	9.3	-0.1
Math 1 EOC (MS)	87.4	91.4	+4.0	64.7	66.9	+2.2
Math 1 EOC (All*)	48.3	50.0	+1.7	27.4	28.4	+1.0



*Math 1 Middle & High School is an unofficial calculation. The state does not share an official Math 1 EOC GLP or CCR rate for both high school and middle school students combined. The test numerator (GLP & CCR) and denominator for both the high school and middle school MATH 1 EOC were summed to provide this calculation. In 2018-19, new math assessments were created, so rates cannot be compared to previous years.

CMS 2024-29 Goal 3: Math I (Middle School)

Levels 3, 4 or 5 Grade Level Proficiency	Pct. Pt. Increase
Martin Luther King Jr. Middle School	+48.8
Mountain Island Lake Academy	+42.2
James Martin Middle School	+38.1
Berryhill School	+30.8
Ranson Middle School	+24.8
Renaissance West STEAM Academy	+21.7
Charlotte-Mecklenburg Virtual School	+21.5
Collinswood Language Academy	+20.4

Levels 4 or 5 College and Career Ready	Pct. Pt. Increase
Martin Luther King Jr. Middle School	+52.7
North Academy of World Languages	+37.3
Eastway Middle School	+28.8
Collinswood Language Academy	+28.1
Ranson Middle School	+28.1
Southwest Middle School	+22.9
Whitewater Middle School	+22.1
JT Williams Secondary Montessori	+21.8



CMS 2024-29 Goal 3: Math I (High School)

Levels 3, 4 or 5 Grade Level Proficiency	Pct. Pt. Increase
JT Williams Secondary Montessori	+17.3
West Charlotte High School	+12.6
North Mecklenburg High School	+11.2
Hopewell High School	+9.9
Hawthorne Academy of Health Sciences	+7.1
Myers Park High School	+5.7
William Amos Hough High School	+3.9
Julius L. Chambers High School	+3.1
South Mecklenburg High School	+2.6

Levels 4 or 5 College and Career Ready	Pct. Pt. Increase
JT Williams Secondary Montessori	+6.2
Military and Global Leadership Academy	+4.5
West Charlotte High School	+4.1
North Mecklenburg High School	+3.3
Charlotte-Mecklenburg Virtual School	+2.8
Julius L. Chambers High School	+1.9
William Amos Hough High School	+1.6
Olympic High School	+1.1
David W. Butler High School	+1.0



Prerequisite to CMS 2024-29 Goal 3: Math Grades 3-8

Math Grades 3-8 Level 3, 4 or 5 Grade Level Proficiency

54.6%

+ 1.5 from 2022-23

Math Grades 3-8 Level 4 or 5 College & Career Ready

38.9%

+ 1.2 from 2022-23



Prerequisite to CMS 2024-29 Goal 3: Math Grades 3-8

Test	CMS 2022-23 Percent Level 3, 4, 5	CMS 2023-24 Percent Level 3, 4, 5	Pct. Pt. Change Level 3, 4, 5	CMS 2021-22 Percent Level 4, 5	CMS 2022-23 Percent Level 4, 5	Pct. Pt. Change Level 4, 5
Math 3	61.1	61.4	+ 0.3	43.1	43.5	+0.4
Math 4	55.0	55.8	+ 0.8	39.9	40.9	+1.0
Math 5	57.7	59.8	+2.1	41.0	42.4	+1.4
Math 6	51.0	52.1	+1.1	36.2	37.5	+1.3
Math 7	49.1	49.8	+0.7	36.2	37.7	+1.5
Math 8	45.4	48.7	+3.3	30.1	31.5	+1.4



Prerequisite to CMS 2024-29 Goal 3: Math Grades 3-8

Grade Level Proficiency	Pct. Pt. Increase
University Park Creative Arts	+29.3
Druid Hills Academy	+18.8
Mallard Creek Elementary School	+15.9
Charlotte-Mecklenburg Virtual School	+15.8
Winget Park Elementary School	+14.7
Croft Community Elementary School	+14.4
Winterfield Elementary School	+11.9
Renaissance West STEAM Academy	+11.5
Plnewood Elementary School	+10.2
Lansdowne Elementary School	+10.1

College and Career Ready	Pct. Pt. Increase
University Park Creative Arts	+16.9
Winget Park Elementary School	+14.9
Druid Hills Academy	+14.1
Lansdowne Elementary School	+13.8
Lebanon Road Elementary School	+13.5
Collinswood Language Academy	+12.7
Croft Community Elementary School	+10.3
Newell Elementary School	+9.0
Mallard Creek Elementary School	+8.9
Charlotte-Mecklenburg Virtual School	+8.9
Renaissance West STEAM Academy	+8.9



CMS 2024-29 Goal 4:

Postsecondary Readiness



CMS 2024-29 Goal 4: Postsecondary Readiness


August 27	Goal Setting Data Dive Part I Overview of Process EOC and EC/Life Skills Indicator CTE Concentrators CTE Credentials	
September 10	Goal Setting Data Dive Part 2 ACT/SAT ASVAB JROTC College Credit (UNCC, CPCC, IB, AP, Cambridge)	
September 24	Goal 4 Recommendation and Discussion Part 1	
October 8	Goal 4 Recommendation and Discussion Part 2	
October 22	Goal 4 Public Hearing	
November 12	Goal 4 Vote	



2024-25 Areas of Focus



2024-25 Charlotte-Mecklenburg Schools Annual Plan





2024-25 Area of Focus: Meeting the Needs of All Students



- Ensure school staff can meet the needs of all students using our district curriculum
- Conduct a regular cadence of classroom walkthroughs to monitor our progress and make improvements along the way



2024-25 Area of Focus: Resources for Learning at Home

 Provide additional reading and math practice and/or enrichment for students in grades K-8 both at school and at home





2024-25 Area of Focus: Family Academy





COURSE CATALOG

2024 - 2025

SEPTEMBER

K-5 ACADEMIC LEARNING UPDATES: UNPACKING MODULE 2

Join us for an engaging family session where we will provide an overview of Module 2 at each grade level. Parents will have the opportunity to review and inquire about the module overview letters for module 2. Additionally, we will showcase module overview videos for <u>Grade 2</u> and <u>Grade 4</u>, offering valuable insights into the upcoming curriculum. OR codes will be distributed for easy access to module information for other grade levels. This session aims to foster collaboration and understanding between home and school for the academic success of every student.

September 19 (Virtual)

12:00 PM

CHOOSING FOR THE FUTURE / SELECCIONAR PARA EL FUTURO

Join us for a workshop designed to guide families through the school selection process, helping you find the best match for your child's desires and your family's needs. Offered in Spanish, this session will empower you with the knowledge to navigate the district's website for school choice, the state website for school report cards, and the district's resources for student career identification. By the end of the workshop, you will confidently access these essential tools to make informed decisions about your child's education, including the right school for your student.

Únase a nosotros en un taller diseñado para guiar a las familias en el proceso de selección escolar, ayudándoles a encontrar la mejor opción para los deseos de su hijo y las necesidades de su familia. Ofrecido en español, esta sesión le proporcionará el conocimiento para navegar por el sitio web del distrito para la elección de escuelas, el sitio web estatal para los informes escolares y los recursos del distrito para la elección de escuelas, el sitio web estatal para los informes escolares y los recursos del distrito para la identificación de carreras estudiantes. Al final del taller, podrá acceder con conflanza a estas herramientas esenciales para tomar decisiones informadas sobre la educación de su hijo, incluyendo la mejora escuela para su estudiante.

September 19 (Virtual)

6:00 PM

6:00 PM

UNPACKING THE DIBELS HOME CONNECT LETTER FOR K-3

Participants will leave with an overview of the DIBELs assessment. Participants will gain understanding in the DIBELs Home Connect Letter and how to support student learning needs. In addition, participants will leave with recommended resources on how to support their student's learning needs at home.

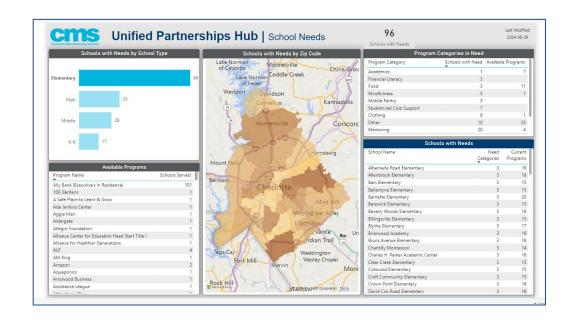
September 19 (Virtual)

- In person and virtual opportunities to learn more about things that are important to helping your child succeed
- Some sessions are led by community partners



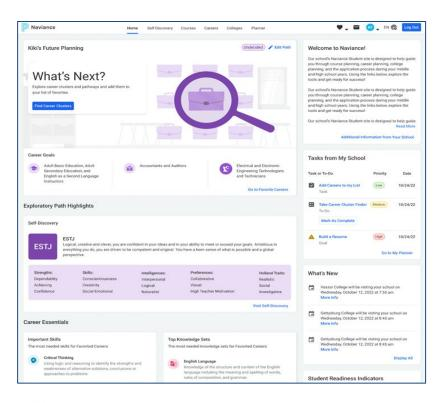
2024-25 Area of Focus: Connecting Partners with Schools

- Schools have completed a needs assessment for this school year
- A new dashboard will help us connect what schools need to what community partners have to offer





2024-25 Area of Focus: Learner Profiles



Help all students develop learner profiles beginning in elementary school and continuing into middle school, including career interest inventories and middle and high school course planning



Charlotte-Mecklenburg Schools Spotlight Principals



Danielle Belton Paw Creek Elementary



Beth Marshall Druid Hills Academy



Michael Jerrell McClintock Middle



Shannon Hamilton Croft Community



Data Resources

- NC DPI Accountability Data Sets and Reports
- CMS Data, Statistics, and Fast Facts (<u>cmsk12.org/data</u>)
- media@cms.k12.nc.us



